

EMERGENCY LIGHTING SERIES

目录 CONTENT



①1-02 公司简介 COMPANY PROFILE

应急灯

EMERGENCY LIGHT

05	舱壁应急灯 BULKHEAD EMERGENCY LIGHT
06-10	安全出口指示灯 EXIT LIGHTS
11-12	LED应急射灯 LED SPOT EMERGENCY DOWNLIGHT
13	应急灯 EMERGENCY LIGHT
14-16	双头应急灯 TWIN HEAD EMERGENCY LIGHT

应急电池组 EMERGENCY BATTERY PACKS

21	驱动应急一体化 Combo Emergency battery pack
22-23	全功率应急电源 Full Emergency power battery pack
24-28	降功率应急电源 Non Full emergency driver

舱壁应急灯 Bulkhead Emergency Light

MODEL: WTE-09

FEATURES

- LIGHT BODY MADE FROM POLYCARBONAT
- LI-ION BATTERY
- LED SUPER BRIGHT
- HIGH LUMINOUS EFFICICENCY, LOWER THERMAL
- DIFFUSIVITY TO PROVIDE UNIFORM & COMFORTABLE LIGHT LAYOUT
- STANDARD: CE, ROHS
- MSDS AVAIBLE

APPLICATIONS

OFFICE, SCHOOL, FACTORY, HOSPITAL...

SPECIFICATIONS

NPUT VOLTAGE: AC 100-280V 50/60HZ POWER: 3W-8W CCT: 5000K-6000K **LUMENS: 250-650LMS** BATTERY: 3.7V LITHIUM MATERIAL: ABS PLASTIC + PC COLOR RENDERING INDEX: 80 CHARGING TIME: ≥24 HOURS EFFICIENCY ≥24 HOUS WATERPROOF: IP65 SWICH TIME: 1S LIGHTING SYSTEM: CONTINUOUS WORKING TEMP: -20°C ~ +50°C





MODEL: WTE-12

FEATURES

- LIGHT BODY MADE FROM POLYCARBONAT
- LI-ION BATTERY
- LED SUPER BRIGHT
- HIGH LUMINOUS EFFICICENCY, LOWER THERMAL
- DIFFUSIVITY TO PROVIDE UNIFORM & COMFORTABLE LIGHT LAYOUT
- STANDARD: CE, ROHS
- MSDS AVAIBLE

APPLICATIONS

OFFICE, SCHOOL, FACTORY, HOSPITAL..

SPECIFICATIONS

INPUT VOLTAGE: AC 85-265V 50/60HZ LIGHT SOURCE: 62 PCS 2835 LED EMERGENCY POWER: 3W BATTERY: 3.7V 2400MAH LITHIUM MATERIAL: ABS PLASTIC CHARGING TIME: ≥24 HOURS EMERGENCY TIME: 2 HOURS
WORKING MODE: MAINTAINED ORNON-MAINTAINED NSTALLATION: WALL MOUNTED/RECESSED MOUNTED





MODEL: WTE-035

FEATURES

- LIGHT BODY MADE FROM POLYCARBONAT
- LED SUPER BRIGHT
- HIGH LUMINOUS EFFICICENCY, LOWER THERMAL
- DIFFUSIVITY TO PROVIDE UNIFORM & COMFORTABLE LIGHT LAYOUT
- STANDARD: CF. ROHS
- MSDS AVAIBLE

APPLICATIONS

OFFICE, SCHOOL, FACTORY, HOSPITAL..

SPECIFICATIONS

INPUT VOLTAGE: AC 85-265V 50/60HZ BATTERY: 3.7V LITHIUM EMERGENCY TIME: 1-3HOURS MATERIAL: ABS PLASTIC + PC CHARGING TIME: ≥24 HOURS WATERPROOF: IP65 WORKING MODE: MAINTAINED ORNON-MAINTAINED





MODEL: EES-02

FEATURES


- LIGHT BODY MADE FROM IRON AND PLASTIC
- LIFEPO4 BATTERY
- LED SUPER BRIGHT
- HIGH LUMINOUS EFFICICENCY, LOWER THERMAL
- DIFFUSIVITY TO PROVIDE UNIFORM & COMFORTABLE LIGHT LAYOUT
- STANDARD: CE, ROHS
- MSDS AVAIBLE

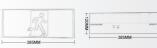
APPLICATIONS

OFFICE, SCHOOL, FACTORY, HOSPITAL..

SPECIFICATIONS

INPUT VOLTAGE: AC 220V 50/60HZ POWER: 3W BATTERY: LIFEPO4 3.2V 1800MAH MATERIAL: IRON+PLASTIC CHARGING TIME: ≥24 HOURS EMERGENCY TIME: ≥3 HOURS PRODUCT SIZE: 385*157*120MM INSTALLING TYPE: WALL MOUNTED/ CEILING MOUNTED









FEATURES

MODEL: EES-01

- LIGHT BODY MADE FROM IRON AND ACRYLIC
- LI-ION/NI-CD BATTERY
- LED SUPER BRIGHT
- HIGH LUMINOUS EFFICICENCY, LOWER THERMAL
- DIFFUSIVITY TO PROVIDE UNIFORM & COMFORTABLE LIGHT LAYOUT
- STANDARD: CE, ROHS
- MSDS AVAIBLE

APPLICATIONS

OFFICE, SCHOOL, FACTORY, HOSPITAL...

SPECIFICATIONS

INPUT VOLTAGE: AC 95-265V 50/60HZ POWER: 2W/3W BATTERY: LI-ION 3.7V 1800MAH NI-CD 3.6V 1500MAH MATERIAL: IRON+ACRYLIC CHARGING TIME: ≥24 HOURS EMERGENCY TIME: ≥3 HOURS

OPERATION: MAINTAINED/NON-MAINTAINED ILLUMINATION: GREEN OR RED OPTIONAL

PRODUCT SIZE: 390*190*60MM INSTALLING TYPE: WALL MOUNTED/SIDE MOUNTED





MODEL: EES-01B

FEATURES

- LIGHT BODY MADE FROM IRON AND PLASTIC
- LI-ION BATTERY
- LED SUPER BRIGHT
- HIGH LUMINOUS EFFICICENCY, LOWER THERMAL
- DIFFUSIVITY TO PROVIDE UNIFORM & COMFORTABLE LIGHT LAYOUT
- STANDARD: CE, ROHS
- MSDS AVAIBLE

APPLICATIONS

OFFICE, SCHOOL, FACTORY, HOSPITAL..

SPECIFICATIONS

INPUT VOLTAGE: AC 95-265V 50/60HZ POWER: 3W BATTERY: LI-ION 3.7V 2200MAH MATERIAL: IRON+ACRYLIC CHARGING TIME: ≥12 HOURS EMERGENCY TIME: ≥2 HOURS OPERATION: MAINTAINED/NON-MAINTAINED ILLUMINATION: GREEN OR RED OPTIONAL PRODUCT SIZE: 600*185*60MM INSTALLING TYPE: WALL MOUNTED





MODEL: EES-10

FEATURES

- LIGHT BODY MADE FROM IRON AND ACRYLIC
- LI-ION BATTERY
- LED SUPER BRIGHT
- HIGH LUMINOUS EFFICICENCY, LOWER THERMAL
- DIFFUSIVITY TO PROVIDE UNIFORM & COMFORTABLE LIGHT LAYOUT
- STANDARD: CE, ROHS
- MSDS AVAIBLE

APPLICATIONS

OFFICE, SCHOOL, FACTORY, HOSPITAL..

SPECIFICATIONS

INPUT VOLTAGE: AC 90-265V 50/60HZ CCT: 6000K-6500K POWER: 3W BATTERY: LI-ION 3.7V 2600MAH MATERIAL: COLD-ROLLED STEEL + ACRYLIC CHARGING TIME: ≥24 HOURS EMERGENCY TIME: ≥3 HOURS COLOR RENDERING INDEX: ≥80 IP GRADE: IP40 FACE: SINGLE/DOUBLE SIDES





MODEL: EES-10B

FEATURES

- LIGHT BODY MADE FROM COLD-ROLLED STEEL
- AND 10MM ACRYLIC I I-ION BATTERY
- . LED SUPER BRIGHT
- HIGH LUMINOUS EFFICICENCY, LOWER THERMAL
- DIFFUSIVITY TO PROVIDE UNIFORM
- & COMFORTABLE LIGHT LAYOUT · STANDARD: CE, ROHS
- MSDS AVAIBLE

APPLICATIONS

OFFICE, SCHOOL, FACTORY, HOSPITAL.


SPECIFICATIONS

LIGHTING SYSTEM: MAINTAINED INSTALLING TYPE: RECESSED MOUNTED

INPUT VOLTAGE: AC 90-265V 50/60HZ CCT: 6000K-6500K POWER: 3W BATTERY: LI-ION 3.7V 2200MAH MATERIAL: COLD-ROLLED STEEL + 10MM ACRYLIC CHARGING TIME: ≥12HOURS EMERGENCY TIME: ≥2 HOURS COLOR RENDERING INDEX: ≥80 FACE: SINGLE/DOUBLE SIDES LIGHTING SYSTEM: MAINTAINED

INSTALLING TYPE: RECESSED MOUNTED





MODEL: EES-11

FEATURES

- LIGHT BODY MADE FROM IRON AND 10MM ACRYLIC INPUT VOLTAGE: AC 90-265V 50/60HZ
- LED SUPER BRIGHT
- HIGH LUMINOUS EFFICICENCY, LOWER THERMAL
- DIFFUSIVITY TO PROVIDE UNIFORM & COMFORTABLE LIGHT LAYOUT
- STANDARD: CE. ROHS
- MSDS AVAIBLE

APPLICATIONS

OFFICE, SCHOOL, FACTORY, HOSPITAL.

SPECIFICATIONS

CCT: 6000K-6500K POWER: 3W BATTERY: LI-ION 3.7V 2200MAH MATERIAL: IRON + 10MM ACRYLIC CHARGING TIME: ≥12 HOURS

FMFRGENCY TIME: ≥2 HOURS COLOR RENDERING INDEX: ≥80 IP GRADE: IP40 FACE: SINGLE/DOUBLE SIDES LIGHTING SYSTEM: MAINTAINED

INSTALLING TYPE: CEILING MOUNTED



MODEL: EES-19

FEATURES

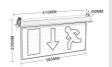
- LIGHT BODY MADE FROM ALUMINUM AND ACRYLIC INPUT VOLTAGE: AC 85-265V 50/60HZ
- NI-CD BATTERY
- LED SUPER BRIGHT
- HIGH LUMINOUS EFFICICENCY, LOWER THERMAL
- DIFFUSIVITY TO PROVIDE UNIFORM & COMFORTABLE LIGHT LAYOUT
- STANDARD: CE, ROHS
- MSDS AVAIRLE

APPLICATIONS OFFICE, SCHOOL, FACTORY, HOSPITAL..

SPECIFICATIONS

LIGHT SOURCE: HIGH BRIGHT LED BATTERY: NI-CD 3.6V 350MAH MATERIAL: ALUMINUM + ACRYLIC CHARGING TIME: ≥24 HOURS EMERGENCY TIME: ≥3 HOURS THICKNESS OF ARYLIC: 5MM FACE: SINGLE/DOUBLE SIDES LIGHTING SYSTEM: MAINTAINED INSTALLING TYPE: RECESSED MOUNTED





MODEL: ES-17/ES-18

FEATURES

- LIGHT BODY MADE FROM ALUMINUM AND ACRYLIC INPUT VOLTAGE: AC 85-265V 50/60HZ
- NI-CD BATTERY
- LED SUPER BRIGHT
- HIGH LUMINOUS EFFICICENCY, LOWER THERMAL
- DIFFUSIVITY TO PROVIDE UNIFORM & COMFORTABLE LIGHT LAYOUT
- STANDARD: CE, ROHS
- MSDS AVAIBLE

APPLICATIONS

OFFICE, SCHOOL, FACTORY, HOSPITAL..

SPECIFICATIONS

LIGHT SOURCE: 8 PCS LED POWER: 2W/3W BATTERY: NI-CD 3.6V 800MAH MATERIAL: ALUMINUM AND ACRYLIC CHARGING TIME: ≥24 HOURS EMERGENCY TIME: 3 HOURS COLOR: WHITE OR GREEN PROTECTION: IP30 FACE: SINGLE/DOUBLE SIDES TEMPERATURE RANG: 0°C ~ 55°C





MODEL: EL-1803/EL-1803-T

FEATURES

- LIGHT BODY MADE FROM DIE-CAST ALUMINUM
- NI-CD BATTERY
- LED SUPER BRIGHT
- HIGH LUMINOUS EFFICICENCY, LOWER THERMAL
- DIFFUSIVITY TO PROVIDE UNIFORM
- & COMFORTABLE LIGHT LAYOUT • STANDARD: CF. ROHS
- MSDS AVAIBLE

APPLICATIONS

OFFICE, SCHOOL, FACTORY, HOSPITAL..

SPECIFICATIONS

INPUT VOLTAGE: AC220-240V 50/60HZ EXPLOSION PROOF EXIT LIGHT POWER: 2W/2*2W LUMENS:120LM/240LM BATTERY: 6V 800MAH NI-CD/6V 1200MAH NI-CD

MATERIAL: DIE-CAST ALUMINUM +TEMPERED GLASS CHARGING TIME: ≥24 HOURS EMERGENCY TIME: ≥2 HOURS

IP RATE: IP65





MODEL: ES-19

FEATURES

- LIGHT BODY MADE FROM PLASTIC AND ACRYLIC
- LI-ION BATTERY
- LED SUPER BRIGHT
- HIGH LUMINOUS EFFICICENCY, LOWER THERMAL
- DIFFUSIVITY TO PROVIDE UNIFORM & COMFORTABLE LIGHT LAYOUT
- STANDARD: CF. ROHS
- MSDS AVAIBLE

APPLICATIONS

OFFICE, SCHOOL, FACTORY, HOSPITAL.

SPECIFICATIONS

INPUT VOLTAGE: AC 85-265V 50/60HZ LIGHT SOURCE: 14 PCS LED POWER: 2W BATTERY: LI-ION 3.7V 1200MAH MATERIAL: PLASTIC AND ACRYLIC CHARGING TIME: ≥24 HOURS EMERGENCY TIME: 3 HOURS COLOR: WHITE OR GREEN PROTECTION: IP30 FACE: SINGLE/DOUBLE SIDES TEMPERATURE RANG: 0°C ~ 55°C





MODEL: ES-20

FEATURES

- LIGHT BODY MADE FROM PLASTIC AND ACRYLIC
- LI-ION BATTERY
- LED SUPER BRIGHT
- HIGH LUMINOUS EFFICICENCY, LOWER THERMAL
- DIFFUSIVITY TO PROVIDE UNIFORM
- & COMFORTABLE LIGHT LAYOUT • STANDARD: CE, ROHS
- MSDS AVAIBLE

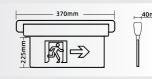
APPLICATIONS

OFFICE, SCHOOL, FACTORY, HOSPITAL..

SPECIFICATIONS

INPUT VOLTAGE: AC 85-265V 50/60HZ LIGHT SOURCE: 14 PCS LED POWFR: 2W BATTERY: LI-ION 3.7V 1200MAH MATERIAL: PLASTIC AND ACRYLIC CHARGING TIME: ≥24 HOURS EMERGENCY TIME: 3 HOURS COLOR: WHITE OR BLACK PROTECTION: IP30 FACE: SINGLE/DOUBLE SIDES TEMPERATURE RANG: 0°C ~ 55°C





MODEL: ES-21

FEATURES

- LIGHT BODY MADE FROM POLYCARBONAT
- LI-ION BATTERY
- LED SUPER BRIGHT • HIGH LUMINOUS EFFICICENCY, LOWER THERMAL
- DIFFUSIVITY TO PROVIDE UNIFORM & COMFORTABLE LIGHT LAYOUT
- STANDARD: CE, ROHS
- MSDS AVAIBLE

APPLICATIONS

OFFICE, SCHOOL, FACTORY, HOSPITAL.

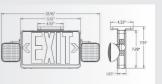
SPECIFICATIONS

INPUT VOLTAGE: AC 95-265V 50/60HZ LIGHT SOURCE: 2*12 PCS LED POWER: 2W/3W BATTERY: LI-ION 3.7V 1800MAH MATERIAL: PLASTIC ABS CHARGING TIME: ≥24 HOURS EMERGENCY TIME: ≥3 HOURS ILLUMINATION: GREEN AND RED OPTIONAL

IP RATE: IP30 INSTALLING TYPE: CEILING MOUNTED/ WALL MOUNTED

HOUSING COLOR: WHITE AND BLACK OPTIONAL





MODEL: ES-21A

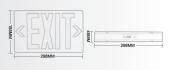
FEATURES

- LIGHT BODY MADE FROM POLYCARBONAT
- NI-CD BATTERY
- LED SUPER BRIGHT
- HIGH LUMINOUS EFFICICENCY, LOWER THERMAL • DIFFUSIVITY TO PROVIDE UNIFORM
- & COMFORTABLE LIGHT LAYOUT
- STANDARD: CE, ROHS
- MSDS AVAIBLE

APPLICATIONS

SPECIFICATIONS

INPUT VOLTAGE: AC 95-265V 50/60HZ POWER: 2W/3W BATTERY: NI- CD 3.6V 800MAH MATERIAL: PLASTIC ABS CHARGING TIME: ≥24 HOURS EMERGENCY TIME: ≥3 HOURS COLOR: GREEN OR RED IP RATE: IP30 INSTALLING TYPE: CEILING MOUNTED/ WALL MOUNTED



OFFICE, SCHOOL, FACTORY, HOSPITAL.

MODEL: ES-22

FEATURES

- LIGHT BODY MADE FROM POLYCARBONAT
- LI-ION BATTERY
- LED SUPER BRIGHT
- HIGH LUMINOUS EFFICICENCY, LOWER THERMAL
- DIFFUSIVITY TO PROVIDE UNIFORM
 & COMFORTABLE LIGHT LAYOUT
- STANDARD: CE, ROHS
- MSDS AVAIBLE

APPLICATIONS

OFFICE, SCHOOL, FACTORY, HOSPITAL...

SPECIFICATIONS

INPUT VOLTAGE: AC 95-265V 50/60HZ
POWER: 2*2W+2W
BATTERY: LI-ION 3.7V 1800MAH
MATERIAL: PLASTIC ABS
CHARGING TIME: ≥24 HOURS
EMERGENCY TIME: ≥3 HOURS
LED LIFETIME: ≥50000HOURS
COLOR TEMP: WHITE
PRODUCT SIZE: 330*85*322.5MM
INSTALLING TYPE: WALL MOUNTED/SIDE MOUNTED





MODEL: ES-24

FEATURES

- LIGHT BODY MADE FROM POLYCARBONAT
- LI-ION BATTERY
- LED SUPER BRIGHT
- HIGH LUMINOUS EFFICICENCY, LOWER THERMAL
- DIFFUSIVITY TO PROVIDE UNIFORM
- & COMFORTABLE LIGHT LAYOUT
 STANDARD: CE, ROHS
- MSDS AVAIBLE

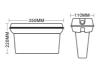
APPLICATIONS

OFFICE, SCHOOL, FACTORY, HOSPITAL..

SPECIFICATIONS

INPUT VOLTAGE: AC 85-265V 50/60HZ
LIGHT SOURCE: 27 PCS SMD LED
BATTERY: LI-ION 3.7V 1800MAH
MATERIAL: PLASTIC ABS
CHARGING TIME: ≥24 HOURS
EMERGENCY TIME: ≥3 HOURS
COLOR TEMP: 6000K
TEST: M7 PUSH ON BUTTON
LIGHTING SYSTEM: MAINTAINED/NON-MAINTAINED
INSTALLING TYPE: CEILING MOUNTED





MODEL: ES-25

FEATURES

- LIGHT BODY MADE FROM PC AND ACRYLIC
- LIFEPO4 BATTERY
- LED SUPER BRIGHT
- HIGH LUMINOUS EFFICICENCY, LOWER THERMAL
- DIFFUSIVITY TO PROVIDE UNIFORM
 COMPORTABLE LIGHT LAYOUT
- & COMFORTABLE LIGHT LAYOUT
 STANDARD: CE, ROHS
- MSDS AVAIBLE

APPLICATIONS

OFFICE, SCHOOL, FACTORY, HOSPITAL.

SPECIFICATIONS

INPUT VOLTAGE: AC 85-265V 50/60HZ POWER: 3W BATTERY: LIFEPO4 3.2V 1800MAH MATERIAL: PC+ACRYLIC CHARGING TIME: >24 HOURS EMERGENCY TIME: >3 HOURS CRI: RA80 IP RATE: IP20 PRODUCT SIZE: 365*240*95MM

INSTALLING TYPE: CEILING MOUNTED





MODEL: XR-19

FEATURES

- LIGHT BODY MADE FROM ABS AND ACRYLIC
- LI-ION BATTERY
- LED SUPER BRIGHT
 HIGH LUMINOUS EFFICICENCY, LOWER THERMAL
- DIFFUSIVITY TO PROVIDE UNIFORM
 & COMFORTABLE LIGHT LAYOUT
- STANDARD: CE, ROHS
- MSDS AVAIBLE

APPLICATIONS

OFFICE, SCHOOL, FACTORY, HOSPITAL..

SPECIFICATIONS

INPUT VOLTAGE: AC 110-277V 50/60HZ
LIGHT SOURCE: 12 PCS LED
SWITCH TIME: 0.1S
BULB POWER: 3W
BATTERY: LI-ION 3.7V 1500MAH
MATERIAL: ABS + ACRYLIC
CHARGING TIME: ≥24 HOURS
EMERGENCY TIME: 3 HOURS
ILLUMINATION: GREEN,RED
IP GRADE: IP44
FACE: SINGLE/DOUBLE SIDES
INSTALLATION: WALL MOUNTED/CEILING MOUNTED





MODEL: ES-001

FEATURES

- LIGHT BODY MADE FROM ALUMINUM AND GLASS
- NI_CD BATTERY
- LED SUPER BRIGHT
- HIGH LUMINOUS EFFICICENCY, LOWER THERMAL
- DIFFUSIVITY TO PROVIDE UNIFORM
- & COMFORTABLE LIGHT LAYOUT
 STANDARD: CE, ROHS
- MSDS AVAIBLE

APPLICATIONS

OFFICE, SCHOOL, FACTORY, HOSPITAL..

SPECIFICATIONS

INPUT VOLTAGE: AC 85-265V 50/60HZ
LIGHT SOURCE: 6 PCS LED
SWITCH TIME: 0.1S
BULB POWER: 1.6W
BATTERY: NI-CD 1.2V 800MAH
MATERIAL: ALUMINUM AND GLASS
CHARGING TIME: ≥24 HOURS
EMERGENCY TIME: 3 HOURS
ILLUMINATION: GREEN,RED
SIGHT DISTANCE: 20M
FACE: SINGLE/DOUBLE SIDES
IP GRADE: IP20



MODEL: ES-002

FEATURES

- LIGHT BODY MADE FROM IRON+PLASTIC+GLASS
- NI-CD BATTERY
- LED SUPER BRIGHT
- HIGH LUMINOUS EFFICICENCY, LOWER THERMAL
- DIFFUSIVITY TO PROVIDE UNIFORM & COMFORTABLE LIGHT LAYOUT
- STANDARD: CE, ROHS

APPLICATIONS

MSDS AVAIRI F

OFFICE, SCHOOL, FACTORY, HOSPITAL..

SPECIFICATIONS

INPUT VOLTAGE: AC 220V 50/60HZ
BULB POWER: 2W
BATTERY: NI-CD 1.2V 800MAH
MATERIAL: IRON+PLASTIC+GLASS
CHARGING TIME: ≥24 HOURS
EMERGENCY TIME: 3 HOURS
INSTALLATION: WALL MOUNTED/CEILING MOUNTED
PRODUCT SIZE: 358*157*24MM

INSTALLATION: WALL MOUNTED/CEILING MOUNTED





MODEL: ES-003

FEATURES

- LIGHT BODY MADE FROM PLASTIC+ACRYLIC
- NI_CD BATTERY
- LED SUPER BRIGHT
- HIGH LUMINOUS EFFICICENCY, LOWER THERMAL
 DIFFUSIVITY TO PROVIDE UNIFORM
- & COMFORTABLE LIGHT LAYOUT
- STANDARD: CE, ROHS
- MSDS AVAIBLE

APPLICATIONS

OFFICE, SCHOOL, FACTORY, HOSPITAL...

SPECIFICATIONS

INPUT VOLTAGE: AC 220V 50/60HZ
BULB POWER: 2W
BATTERY: NI-CD 1.2V 800MAH
MATERIAL: PLASTIC+ACRYLIC
CHARGING TIME: >24 HOURS
EMERGENCY TIME: 3 HOURS
INSTALLATION: WALL MOUNTED/CEILING MOUNTED
PRODUCT SIZE: 360*160*24MM





MODEL: ES-004

FEATURES

- LIGHT BODY MADE FROM PLASTIC+ACRYLIC
- LI-ION BATTERY
- LED SUPER BRIGHT
- HIGH LUMINOUS EFFICICENCY, LOWER THERMAL
 DIFFUSIVITY TO PROVIDE UNIFORM
 COMFORTABLE LIGHT LAYOUT
- STANDARD: CE, ROHS
- MSDS AVAIBLE

APPLICATIONS

OFFICE, SCHOOL, FACTORY, HOSPITAL...

SPECIFICATIONS

INPUT VOLTAGE: AC85-265V 50/60HZ
BULB POWER: 2W
BATTERY: LI-ION 3.7V 1500MAH
MATERIAL: PLASTIC+ACRYLIC
CHARGING TIME: ≥24 HOURS
EMERGENCY TIME: 3 HOURS
INSTALLATION: WALL MOUNTED/CEILING MOUNTED
PRODUCT SIZE: 293*100MM*55MM





MODEL: EMO1W/EMOL1W

FEATURES

- LIGHT BODY MADE FROM IRON WITH
 EPOXY POWER COATING
- NI-CD/NI-MH BATTERY
- LED SUPER BRIGHT
- HIGH LUMINOUS EFFICICENCY, LOWER THERMAL
- DIFFUSIVITY TO PROVIDE UNIFORM & COMFORTABLE LIGHT LAYOUT
- STANDARD: CE, ROHS
- MSDS AVAIBLE

APPLICATIONS

OFFICE, SCHOOL, FACTORY, HOSPITAL.

SPECIFICATIONS

INPUT VOLTAGE: AC220-240V 50/60HZ POWER: 1W HIGH POWER LED MODE OF OPERATION: NON-MAINTAINED BATTERY: HT NI-CAD OR NI-MH LED INDICATOR: GREEN LED 5MM TEST FACILITY: MICRO SWITCH MATERIAL: IRON WITH EPOXY POWER COATING CHARGING TIME: ≥24 HOURS EMERGENCY TIME: ≥1.5 HOURS





MODEL: EMO101

FEATURES

- LIGHT BODY MADE FROM PLASTIC
- LI-ION BATTERY
- LED SUPER BRIGHT • HIGH LUMINOUS EFFICICENCY, LOWER THERMAL
- DIFFUSIVITY TO PROVIDE UNIFORM & COMFORTABLE LIGHT LAYOUT
- STANDARD: CE, ROHS
- MSDS AVAIBLE

APPLICATIONS

OFFICE, SCHOOL, FACTORY, HOSPITAL.

SPECIFICATIONS

INPUT VOLTAGE: AC220-240V 50/60HZ CCT: 6000K BATTERY: LI-ION 3.7V IP RATING: IP20 WORKING TEMP: 0°C ~ 50°C MATERIAL: PLASTIC CHARGING TIME: ≥24 HOURS EMERGENCY TIME: ≥3 HOURS SWITCHING TIME TO EMERGENCY: 2S





MODEL: EMO102

FEATURES

- LIGHT BODY MADE FROM PLASTIC
- LI-ION BATTERY
- LED SUPER BRIGHT
- HIGH LUMINOUS EFFICICENCY, LOWER THERMAL
- DIFFUSIVITY TO PROVIDE UNIFORM & COMFORTABLE LIGHT LAYOUT
- STANDARD: CE, ROHS
- MSDS AVAIBLE

APPLICATIONS

OFFICE, SCHOOL, FACTORY, HOSPITAL..

SPECIFICATIONS

INPUT VOLTAGE: AC220-240V 50/60HZ POWER: 3W LED: SMD 3535 6V 3W LED 6500K BATTERY: LI-ION 3.7V 1800MAH IP RATING: IP20 WORKING TEMP: 0°C ~ 50°C MATERIAL: PLASTIC CHARGING TIME: ≥24 HOURS EMERGENCY TIME: ≥1.5 HOURS INSTALLING TYPE: RECESSED MOUNTED





MODEL: UFO-30

FEATURES

- LIGHT BODY MADE FROM POLYCARBONAT
- LI-ION BATTERY
- LED SUPER BRIGHT
- HIGH LUMINOUS EFFICICENCY, LOWER THERMAL • DIFFUSIVITY TO PROVIDE UNIFORM
- & COMFORTABLE LIGHT LAYOUT
- STANDARD: CE, ROHS
- MSDS AVAIBLE

APPLICATIONS

OFFICE, SCHOOL, FACTORY, HOSPITAL.

SPECIFICATIONS

INPUT VOLTAGE: AC220-240V 50/60HZ POWER: 2W LED SOURCE CCT: 6000K BATTERY: 3.7V 1800MAH LITHIUM LUMEN: 150LM IP RATING: IP55 (SURFACE), IP40 (BLACK BODY) MATERIAL: FIRE RETARDANT ABS + PC CHARGING TIME: ≥24 HOURS EMERGENCY TIME: ≥3 HOURS TA: -10°C ~ 45°C TC: 80°C





MODEL: UFO919

FEATURES

- LIGHT BODY MADE FROM POLYCARBONAT
- NI-CD BATTERY
- LED SUPER BRIGHT
 HIGH LUMINOUS EFFICICENCY, LOWER THERMAL DIFFUSIVITY TO PROVIDE UNIFORM & COMFORTABLE LIGHT LAYOUT
- STANDARD: CE, ROHS
- MSDS AVAIBLE

APPLICATIONS

OFFICE, SCHOOL, FACTORY, HOSPITAL...

SPECIFICATIONS

INPUT VOLTAGE: AC220-240V 50/60HZ POWER: 3W MODE OF OPERATION: NON-MAINTAINED/MAINTAINED BATTERY: NI-CD 2.4V 2000MAH CCT: 6000K

LUMEN: 250LM IP RATING: IP20 PRODUCT SIZE: D95*H90MM CUT OUT: 82MM CHARGING TIME: ≥24 HOURS

EMERGENCY TIME: ≥3 HOURS





MODEL: UFO3W

FEATURES

- LIGHT BODY MADE FROM IRON
- NI-CD BATTERY
- LED SUPER BRIGHT
- HIGH LUMINOUS EFFICICENCY, LOWER THERMAL
- DIFFUSIVITY TO PROVIDE UNIFORM & COMFORTABLE LIGHT LAYOUT
- STANDARD: CE, ROHS
- MSDS AVAIBLE

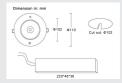
APPLICATIONS

OFFICE, SCHOOL, FACTORY, HOSPITAL.

SPECIFICATIONS

INPUT VOLTAGE: AC220-240V 50/60HZ POWER: 3W CCT: 6500K BATTERY: 3.6V 1500MAH NI-CD LUMINAIR: LED 3.2V 0.5A 1.6W,MAX 3W LUMEN OUTPUT: 150LM,MAX 200LM MATERIAL: IRON CHARGING TIME: ≥24 HOURS EMERGENCY TIME: ≥3 HOURS TA: -10°C ~ 40°C TC: 80°C





MODEL: 3331/3361/3391/33121

FEATURES

- LIGHT BODY MADE FROM POLYCARBONAT
- NI-CD BATTERY
- LED SUPER BRIGHT
- HIGH LUMINOUS EFFICICENCY, LOWER THERMAL
 DIFFUSIVITY TO PROVIDE UNIFORM
- & COMFORTABLE LIGHT LAYOUT STANDARD: CE, ROHS
- MSDS AVAIBLE

APPLICATIONS

OFFICE, SCHOOL, FACTORY, HOSPITAL..

SPECIFICATIONS

LIGHT SOURCE: 30/60/90/120LEDS POWER: 2.1/4.2/6.3/8.4W CCT: 6500k RECHARGING VOLTAGE RATE: AC 220-240V BATTERYVOLTAGE RATE: DC 4V BATTERY CAPACITY: 1100MAH BODY MATERIAL: PLASTIC MODE: LOW & HIGH EMERGENCY TIME: 3 HOURS

STANDARD NO: Q/STLM 0016-2011





MODEL: 40812/40824/40848

FEATURES

- LIGHT BODY MADE FROM IRON
- NI-CD BATTERY
- LED SUPER BRIGHT
- HIGH LUMINOUS EFFICICENCY, LOWER THERMAL
 DIFFUSIVITY TO PROVIDE UNIFORM
- & COMFORTABLE LIGHT LAYOUT
- STANDARD: CE, ROHS
- MSDS AVAIBLE

APPLICATIONS

OFFICE, SCHOOL, FACTORY, HOSPITAL..

SPECIFICATIONS

LIGHT SOURCE: 16/28/58PCS 2835 POWER: 20/40/60W CCT: 3000K-6500K POWER SUPPLY MODE: 5V USB CHARGING PROTECTION LEVEL: IP65 LIFF: 2000(H) BODY MATERIAL: PLASTIC MODE: FULL BRIGHTNESSS MODE/ MEDIUM BRIGHTNESS MODE/

FLASHING MODE

EMERGENCY TIME: 3-5 HOURS





MODEL: EMT20

FEATURES

- WATERPROOF LIGHT BODY MADE FROM
- POLYCARBONAT
- LI-ION BATTERY • LED SUPER BRIGHT
- HIGH LUMINOUS EFFICICENCY, LOWER THERMAL
- DIFFUSIVITY TO PROVIDE UNIFORM & COMFORTABLE LIGHT LAYOUT
- STANDARD: CE, ROHS
- MSDS AVAIBLE

APPLICATIONS

OFFICE, SCHOOL, FACTORY, HOSPITAL..

SPECIFICATIONS

LIGHT SOURCE: 30LEDS POWER: 20W EMERGENCY POWER: 5W INPUT VOLTAGE: AC 220-240V 50/60HZ BATTERY: LI-ION 7.4V 2500MAH BODY MATERIAL: PLASTIC CHARGING TIME: ≥24 HOURS EMERGENCY TIME: ≥3 HOURS IP RATING: IP65





MODEL: EMT36

FEATURES

- WATERPROOF LIGHT BODY MADE
- FROM POLYCARBONAT
- LI-ION BATTERY
- LED SUPER BRIGHT
- HIGH LUMINOUS EFFICICENCY, LOWER THERMAL • DIFFUSIVITY TO PROVIDE UNIFORM
- & COMFORTABLE LIGHT LAYOUT • STANDARD: CF. ROHS
- MSDS AVAIBLE

APPLICATIONS

OFFICE, SCHOOL, FACTORY, HOSPITAL..

SPECIFICATIONS

LIGHT SOURCE: 2835 SMD POWER: 36W EMERGENCY POWER: 5W INPUT VOLTAGE: AC 220-240V 50/60HZ BATTERY: LI-ION 7.4V 2500MAH BODY MATERIAL: PLASTIC CHARGING TIME: ≥24 HOURS EMERGENCY TIME: ≥3 HOURS CRI: ≥80 IP RATING: IP65





双头应急灯 Twin Head Emergency Light

MODEL: EH-06

FEATURES

- LIGHT BODY MADE FROM POLYCARBONAT
- NI-CD/LI-ION/LEAD ACID BATTERY
- LED SUPER BRIGHT
- HIGH LUMINOUS EFFICICENCY, LOWER THERMAL
- DIFFUSIVITY TO PROVIDE UNIFORM & COMFORTABLE LIGHT LAYOUT
- STANDARD: CE, ROHS • MSDS AVAIBLE

APPLICATIONS

OFFICE, SCHOOL, FACTORY, HOSPITAL...

SPECIFICATIONS

INPUT VOLTAGE: AC85-265V 50/60HZ POWER: 2*2W/2*3W BATTERY: NI-CD 3.6V 1500MAH LI-ION 3.7V 1800MAH / LEAD ACID 4V/6V CCT: 6000K WORKING TEMP: 0°C ~ 55°C MATERIAL: ABS PLASTIC PRODUCT SIZE: 310*140*92MM CHARGING TIME: ≥24 HOURS EMERGENCY TIME: ≥3 HOURS





MODEL: EH-07

FEATURES

- LIGHT BODY MADE FROM POLYCARBONAT
- I I-ION BATTERY
- LED SUPER BRIGHT
- HIGH LUMINOUS EFFICICENCY, LOWER THERMAL • DIFFUSIVITY TO PROVIDE UNIFORM
- & COMFORTABLE LIGHT LAYOUT
- STANDARD: CE, ROHS

APPLICATIONS

• MSDS AVAIBLE

OFFICE, SCHOOL, FACTORY, HOSPITAL...

SPECIFICATIONS

INPUT VOLTAGE: AC85-265V 50/60HZ POWER: 2*3W BATTERY: LI-ION 3.7V 1800MAH CCT: 6000K MATERIAL: ABS PLASTIC PRODUCT SIZE: 260*120*90MM CHARGING TIME: ≥24 HOURS EMERGENCY TIME: ≥3 HOURS





MODEL: EH-08

FEATURES

- LIGHT BODY MADE FROM POLYCARBONAT
- NI-CD/LI-ION BATTERY
- LED SUPER BRIGHT
- HIGH LUMINOUS EFFICICENCY, LOWER THERMAL • DIFFUSIVITY TO PROVIDE UNIFORM
- & COMFORTABLE LIGHT LAYOUT • STANDARD: CE. ROHS
- MSDS AVAIBLE

APPLICATIONS

OFFICE, SCHOOL, FACTORY, HOSPITAL.

SPECIFICATIONS

INPUT VOLTAGE: AC85-265V 50/60HZ POWER: 2*2W/2*3W BATTERY: NI-CD 3.6V 1500MAH LI-ION 3.7V 1800MAH CCT: 6000K WORKING TEMP: 0°C ~ 55°C MATERIAL: ABS PLASTIC
PRODUCT SIZE: 260*100*55MM
CHARGING TIME: ≥24 HOURS EMERGENCY TIME: ≥3 HOURS





MODEL: EMB268

FEATURES

- LIGHT BODY MADE FROM POLYCARBONAT
- I I-ION BATTERY
- LED SUPER BRIGHT
- HIGH LUMINOUS EFFICICENCY, LOWER THERMAL • DIFFUSIVITY TO PROVIDE UNIFORM
- & COMFORTABLE LIGHT LAYOUT
- STANDARD: CE, ROHS
- MSDS AVAIBLE

APPLICATIONS

OFFICE, SCHOOL, FACTORY, HOSPITAL..

SPECIFICATIONS

INPUT VOLTAGE: AC85-265V 50/60HZ POWER: 2*2W/2*3W BATTERY: NI-CD 3.6V 1500MAH LI-ION 3.7V 1800MAH LEAD ACID 4V 5A

CCT: 6000K WORKING TEMP: 0°C ~ 55°C MATERIAL: ABS PLASTIC PRODUCT SIZE: 400*170*77MM CHARGING TIME: ≥24 HOURS EMERGENCY TIME: ≥3 HOURS





MODEL: EMT-02

FEATURES

- LIGHT BODY MADE FROM POLYCARBONAT
- NI-CD/LI-ION BATTERY
- LED SUPER BRIGHT
- HIGH LUMINOUS EFFICICENCY, LOWER THERMAL
- DIFFUSIVITY TO PROVIDE UNIFORM
 & COMFORTABLE LIGHT LAYOUT
- STANDARD: CE, ROHS
- MSDS AVAIBLE

APPLICATIONS

OFFICE, SCHOOL, FACTORY, HOSPITAL..

SPECIFICATIONS

EMERGENCY TIME: ≥3 HOURS

INPUT VOLTAGE: AC85-265V 50/60HZ
POWER: 2*2W/2*3W
BATTERY: NI-CD 3.6V 1500MAH LI-ION 3.7V 1800MAH
CCT: 6000K
WORKING TEMP: 0°C ~ 55°C
MATERIAL: ABS PLASTIC
PRODUCT SIZE: 300*140*90MM
CHARGING TIME: ≥24 HOURS





MODEL: EMT-06

FEATURES

- LIGHT BODY MADE FROM POLYCARBONAT
- LI-ION/LEAD ACID BATTERY
- LED SUPER BRIGHT
- HIGH LUMINOUS EFFICICENCY, LOWER THERMAL
- DIFFUSIVITY TO PROVIDE UNIFORM
 & COMFORTABLE LIGHT LAYOUT
- STANDARD: CE, ROHS
- MSDS AVAIBLE

APPLICATIONS

OFFICE, SCHOOL, FACTORY, HOSPITAL..

SPECIFICATIONS

INPUT VOLTAGE: AC85-265V 50/60HZ
POWER: 2*2W/2*3W
BATTERY: LI-ION 3.7V 1800MAH OR LEAD ACID 4V 5A
CCT: 6000K
WORKING TEMP: 0°C ~ 55°C
MATERIAL: ABS
PRODUCT SIZE: 275*70*280MM
CHARGING TIME: >24 HOURS
EMERGENCY TIME: >3 HOURS





MODEL: EMT-07

FEATURES

- LIGHT BODY MADE FROM IRON AND PC
- LI-ION BATTERY
- LED SUPER BRIGHT
- HIGH LUMINOUS EFFICICENCY, LOWER THERMAL
- DIFFUSIVITY TO PROVIDE UNIFORM & COMFORTABLE LIGHT LAYOUT
- STANDARD: CE, ROHS
- STANDARD: CE,
 MSDS AVAIBLE

APPLICATIONS

OFFICE, SCHOOL, FACTORY, HOSPITAL.

SPECIFICATIONS

INPUT VOLTAGE: AC85-265V 50/60HZ POWER: 2*3W BATTERY: LI-ION 3.7V 1800MAH BULB: 2835 LED WORKING TEMP: -10°C ~ 55°C MATERIAL: IRON + PC PRODUCT SIEE: 262*64*270MM CHARGING TIME: >24 HOURS EMERGENCY TIME: >3 HOURS





MODEL: EMT-08

FEATURES

- LIGHT BODY MADE FROM POLYCARBONAT
- LI-ION BATTERY
- LED SUPER BRIGHT
- HIGH LUMINOUS EFFICICENCY, LOWER THERMAL
- DIFFUSIVITY TO PROVIDE UNIFORM
 & COMFORTABLE LIGHT LAYOUT
- STANDARD: CE, ROHS
- MSDS AVAIBLE

APPLICATIONS

OFFICE, SCHOOL, FACTORY, HOSPITAL...

SPECIFICATIONS

INPUT VOLTAGE: AC85-265V 50/60HZ
POWER: 2*3W+3W
BATTERY: LION 3.7V 1800MAH
CCT: 6000K
IP RATE: IP30
PRODUCT SIZE: 305*55*340MM
CHARGING TIME: ≥24 HOURS
EMERGENCY TIME: ≥3 HOURS
INSTAL LATION: WALL MOLINTED





MODEL: EMT-09

FEATURES

- LIGHT BODY MADE FROM PC
- BODY COLOR: WHITE/BLACK/YELLOW OPTIONAL
- NI-CD BATTERY
- LED SUPER BRIGHT
- HIGH LUMINOUS EFFICICENCY, LOWER THERMAL
- DIFFUSIVITY TO PROVIDE UNIFORM
 & COMFORTABLE LIGHT LAYOUT
- STANDARD: CE, ROHS
- MSDS AVAIBLE

APPLICATIONS


OFFICE, SCHOOL, FACTORY, HOSPITAL...

SPECIFICATIONS

INPUT VOLTAGE: AC85-265V 50/60HZ POWER: 2*5W OR 2*10W BATTERY: 6V NI-CD OR LEAD ACID CCT: 6000K WORKING TEMP: 0°C ~ 55°C WATERPROOF: IP65 PRODUCT SIZE: 255*65*315MM CHARGING TIME: >24 HOURS

EMERGENCY TIME: ≥3 HOURS





MODEL: EMT-H4

FEATURES

- LIGHT BODY MADE FROM IRON AND PC
- NI-CD/LEAD ACID BATTERY
- LED SUPER BRIGHT
- HIGH LUMINOUS EFFICICENCY, LOWER THERMAL
- DIFFUSIVITY TO PROVIDE UNIFORM & COMFORTABLE LIGHT LAYOUT
- STANDARD: CE, ROHS
- MSDS AVAIBLE

APPLICATIONS

OFFICE, SCHOOL, FACTORY, HOSPITAL..

SPECIFICATIONS

INPUT VOLTAGE: AC85–265V 50/60HZ POWER: 2*2W BATTERY: NI-CD 3.6V OR LEAD ACID 4V/6V CCT: 6000K WORKING TEMP: 0°C ~ 55°C MATERIAL: IRON + PC PRODUCT SIZE: 270*82*295MM CHARGING TIME: >24 HOURS EMERGENCY TIME: >3 HOURS FUCTION: WITH FUSE AND TEST BUTTON





MODEL: EMT-S1018

FEATURES

- LIGHT BODY MADE FROM IRON AND PC
- NI-CD/LEAD ACID BATTERY
- LED SUPER BRIGHT
- HIGH LUMINOUS EFFICICENCY, LOWER THERMAL
- DIFFUSIVITY TO PROVIDE UNIFORM
 & COMFORTABLE LIGHT LAYOUT
- STANDARD: CE, ROHS
- MSDS AVAIBLE

APPLICATIONS

OFFICE, SCHOOL, FACTORY, HOSPITAL...

SPECIFICATIONS

INPUT VOLTAGE: AC85-265V 50/60HZ
POWER: 2*2W
BATTERY: NI-CD 3.6V OR LEAD ACID 4V/6V
CCT: 6000K
WORKING TEMP: 0°C ~ 55°C
MATERIAL: IRON + PC
PRODUCT SIZE: 270*82*295MM
CHARGING TIME: ≥24 HOURS

EMERGENCY TIME: ≥3 HOURS





MODEL: EMT-10

FEATURES

- LIGHT BODY MADE FROM POLYCARBONAT
- NI-CD BATTERY
- LED SUPER BRIGHT
- HIGH LUMINOUS EFFICICENCY, LOWER THERMAL
 DIFFUSIVITY TO PROVIDE UNIFORM
 COMFORTABLE LIGHT LAYOUT
- STANDARD: CE, ROHS
- MSDS AVAIBLE

APPLICATIONS

OFFICE, SCHOOL, FACTORY, HOSPITAL...

SPECIFICATIONS

INPUT VOLTAGE: AC85-265V 50/60HZ POWER: 2*5W LIGHT SOURCE: 2*9PCS LED 5050 SMD BATTERY: NI-CD 3.6V 600MAH CCT: 6000K WORKING TEMP: 0°C ~ 55°C MATERIAL: ABS+PC PRODUCT SIZE: 280*75*290MM CHARGING TIME: >24 HOURS EMERGENCY TIME: >2 HOURS











EMERGENCY BATTERY PACKS SERIES

Global Sourcing



驱动应急一体化 Combo Emergency battery pack

MODEL: LEM2058A

FEATURES

- LED INDICATOR & TEST BUTTON EXTERNA WITH CABLE
- 7.4V LI-ION BATTERY (OTHER CUSTOMIZED)
 BODY MATERIAL METAL
- 3 HOURS RATED DURATION
- STANDARD: CE, ROHS
- 3 YEARS WARRANTY

APPLICATIONS

ADJUSTABLE COMBO (LED DRIVER INTEGRATED) 3-25W LED (LED BOARD, LED WITHOUT DRIVER, ETC...)

SPECIFICATIONS

EMERGENCY POWER: 3W-5W-8W CONSTANT POWER INPUT VOLTAGE: AC85-265V 50/60HZ NORMAL OUTPUT VOLTAGE: 24-72V(80V MAX) EMERGENCY OUTPUT VOLTAGE: DC10-175V BATTERY: 7.4V 2500MAH 18650 BUILT IN BODY MATERIAL: PLASTIC PRODUCT SIZE: 242*40*27MM



MODEL: LEM5058A

FEATURES

- LED INDICATOR & TEST BUTTON EXTERNA
- WITH CABLE
 7.4V OR 11.1V LI-ION BATTERY
 (OTHER CUSTOMIZED)
- BODY MATERIAL METAL • 3 HOURS RATED DURATION
- STANDARD: CE, ROHS
- 3 YEARS WARRANTY


APPLICATIONS

ADJUSTABLE COMBO (LED DRIVER INTEGRATED)
8-50W LED (LED BOARD, LED WITHOUT DRIVER, ETC...)

SPECIFICATIONS

EMERGENCY POWER: 3W-5W-8W CONSTANT POWER INPUT VOLTAGE: AC85–265V 50/60HZ NORMAL OUTPUT VOLTAGE: 24–72V(80V MAX) EMERGENCY OUTPUT VOLTAGE: DC10–175V BATTERY: 7.4V 2500MAH OR 11.1V 2500MAH 18650 EXTERNAL

BODY MATERIAL: PLASTIC PRODUCT SIZE: 100*66*30MM



MODEL: LEM-J3WT

FEATURES

- 3.7V LI-ION BATTERY (OTHER CUSTOMIZED)
- BODY MATERIAL PLASTIC
- MORE THAN 1HOURS DURATION
- · STANDARD: CE ROHS
- 1 YEARS WARRANTY

APPLICATIONS

3-24W LED LIGHT EMERGENCY DRIVER

(LED PANEL, LED DOWN LIGHT ETC ...)

SPECIFICATIONS

EMERGENCY POWER: 3W INPUT VOLTAGE: AC85-265V 50/60HZ OUTPUT VOLTAGE: DC 3-12V BATTERY: 3.7V 800MAH 18650 EXTERNAL BODY MATERIAL - PLASTIC PRODUCT SIZE: 98*58*27MM



全功率应急电源 Full Emergency power battery pack

EMERGENCY BATTERY PACKS


MODEL: LEM-M50WT-2

FEATURES

- WATERPROOF LED INDICATOR
- & TEST BUTTON EXTERNAL WITH CABLE • 14.8V LI-ION BATTERY (OTHER CUSTOMIZED)
- BODY MATERIAL ALLIMINUM
- MORE THAN 1 HOURS DURATION
- STANDARD: CE, ROHS
- 3 YEARS WARRANTY

SPECIFICATIONS

EMERGENCY POWER: 50W MAX INPUT VOLTAGE: AC85-265V 50/60HZ OUTPUT VOLTAGE: DC 220V BATTERY: 14.8V LI-ION 18650 BUILT IN BODY MATERIAL: PLASTIC PRODUCT SIZE: 240*75*40MM



APPLICATIONS

50W MAX LED

(LED TUBE,LED PANEL,LED DOWN LIGHT,LED TRI-PROOF LIGHT ETC...)

MODEL: LEM-M50WT

FEATURES

- LED INDICATOR & TEST BUTTON EXTERNAL
- 11.1V LI-ION BATTERY (OTHER CUSTOMIZED) BODY MATERIAL PLASTIC
- MORE THAN 1 HOURS DURATION
- STANDARD: CE, ROHS 3 YEARS WARRANTY

SPECIFICATIONS

EMERGENCY POWER: 50W MAX INPUT VOLTAGE: AC85–265V 50/60HZ OUTPUT VOLTAGE: DC 220V BATTERY: 11.1V 2500MAH 18650 EXTERNAL BODY MATERIAL: PLASTIC PRODUCT SIZE: 182*30*25MM



APPLICATIONS

50W MAX LED WITH 220V INPUT VOLTAGE

(LED TUBE,LED PANEL,LED DOWN LIGHT,LED TRI-PROOF LIGHT ETC...)

MODEL: LEM-M50WTJ

FEATURES

- LED INDICATOR & TEST BUTTON EXTERNAL
- 11.1V LI-ION BATTERY (OTHER CUSTOMIZED)
- BODY MATERIAL IRON
- MORE THAN 1 HOURS DURATION
- STANDARD: CE, ROHS • 3 YEARS WARRANTY

SPECIFICATIONS

SPECIFICATIONS

EMERGENCY POWER: 20W MAX INPUT VOLTAGE: AC85-265V 50/60HZ

BATTERY: 11.1 2500MAH 18650 BUILT IN

OUTPUT VOLTAGE: DC220V

PRODUCT SIZE: 220*40*26MM

BODY MATERIAL: METAL

EMERGENCY POWER: 50W MAX INPUT VOLTAGE: AC85-265V 50/60HZ OUTPUT VOLTAGE: DC 220V BATTERY: 11.1V 2500MAH 18650 EXTERNAL BODY MATERIAL: IRON PRODUCT SIZE: 207*33*26MM



APPLICATIONS

50W MAX LED WITH 220V INPUT VOLTAGE

(LED TUBE, LED PANEL, LED DOWN LIGHT, LED TRI-PROOF LIGHT ETC...)

MODEL: LEM20T-AIO

FEATURES

- LED INDICATOR & TEST BUTTON EXTERNAL
- 11.1V LI-ION BATTERY (OTHER CUSTOMIZED)
- BODY MATERIAL METAL
- MORE THAN 1 HOURS DURATION • STANDARD: CE, ROHS
- 3 YEARS WARRANTY

APPLICATIONS

20W MAX LED WITH 220V INPUT VOLTAGE

(LED PANEL, LED DOWN LIGHT, LED TUBE, LED LINNER ETC...)



MODEL: LEM20T-P

FEATURES

- LED INDICATOR & TEST BUTTON EXTERNAL WITH CABLE
- 11.1V LI-ION BATTERY (OTHER CUSTOMIZED)
- BODY MATERIAL PLASTIC
- MORE THAN 1 HOURS DURATION
- STANDARD: CE. ROHS
- 3 YEARS WARRANTY

APPLICATIONS

20W MAX LED WITH 220V INPUT VOLTAGE

(LED PANEL, LED DOWN LIGHT, LED TUBE, ETC...)

SPECIFICATIONS

SPECIFICATIONS

BODY MATERIAL: METAL

SPECIFICATIONS

BODY MATERIAL: PLASTIC

SPECIFICATIONS

BODY MATERIAL: METAL

PRODUCT SIZE: 217*40*30MM

EMERGENCY POWER: 28W MAX

INPUT VOLTAGE: AC85–265V 50/60HZ OUTPUT VOLTAGE: DC180–310V & AC 220V

NI-MH BATTERY PACK EXTERNAL

BATTERY: 11.1 LI-ION/12V NI-CAD/12V

PRODUCT SIZE: 148*40*28MM

EMERGENCY POWER: 20W MAX

INPUT VOLTAGE: AC/DC 12-48V

BATTERY: 11.1 2500MAH 18650 EXTERNAL

OUTPUT VOLTAGE: DC12V/24V/36V/48V ADJUSTABLE

PRODUCT SIZE: 220*24*22MM

EMERGENCY POWER: 20W MAX

INPUT VOLTAGE: AC85-265V 50/60HZ OUTPUT VOLTAGE: DC220V

BATTERY: 11.1 2500MAH 18650 EXTERNAL

EMERGENCY POWER: 20W MAX INPUT VOLTAGE: AC85-265V 50/60HZ OUTPUT VOLTAGE: DC220V BATTERY: 11.1 2500MAH 18650 EXTERNAL BODY MATERIAL: PLASTIC PRODUCT SIZE: 150*30*25MM BATTERY SIZE: 18*18*195MM OR 54*18*65MM



MODEL: LEM20T-S

FEATURES

- LED INDICATOR & TEST BUTTON EXTERNAL
- WITH CABLE

 11.1V LI-ION BATTERY (OTHER CUSTOMIZED)

 BODY MATERIAL METAL
- MORE THAN 1 HOURS DURATION
- STANDARD: CE, ROHS
- 3 YEARS WARRANTY

APPLICATIONS

20W MAX LED WITH 220V INPUT VOLTAGE

(LED PANEL, LED DOWN LIGHT, LED TUBE, LED LINNER ETC...)

MODEL: LEM20T-SR

FEATURES

- LED INDICATOR & TEST BUTTON EXTERNAL WITH CABLE
- 11.1V LI-ION BATTERY (OTHER CUSTOMIZED)
- BODY MATERIAL PLASTIC MORE THAN 1 HOURS DURATION
- STANDARD: CE, ROHS
- 3 YEARS WARRANTY

APPLICATIONS

FOR MAX 20W 12V-48V LOW VOLTAGE LED LAMP

VOLTAGE LED LAMP (LED STRIP ETC...)

MODEL: LEM28T\LEM28TA

FEATURES

- LED INDICATOR & TEST BUTTON EXTERNAL WITH CABLE
- LI-ION/NI-CAD/NI-MH BATTERY
- (OTHER CUSTOMIZED) BODY MATERIAL METAL
- MORE THAN 1 HOURS DURATION
- STANDARD: CE. ROHS 3 YEARS WARRANTY

APPLICATIONS

28W MAX LED

(LED TUBE, LED PANEL, LED DOWN LIGHT, FLUORESCENT LAMP ETC...)

MODEL: LEM40T

FEATURES

- LED INDICATOR & TEST BUTTON EXTERNAL WITH CABLE
- 11.1V/7.4V LI-ION BATTERY (OTHER CUSTOMIZED)
- BODY MATERIAL PLASTIC
- MORE THAN 1 HOURS DURATION
- STANDARD: CE. ROHS
- 3 YEARS WARRANTY

APPLICATIONS

40W MAX LED

(LED TUBE, LED PANEL, LED DOWN LIGHT, LED TRI-PROOF LIGHT ETC...)

SPECIFICATIONS

SPECIFICATIONS

EMERGENCY POWER: 50W MAX

OUTPUT VOLTAGE: DC 220V

PRODUCT SIZE: 121*77*30MM

BODY MATERIAL: PLASTIC

INPUT VOLTAGE: AC85-265V 50/60HZ

BATTERY: 11.1V 2500MAH 18650 EXTERNAL

EMERGENCY POWER: 40W MAX INPUT VOLTAGE: AC85-265V 50/

60HZ DUAL INPUT WITH LC OUTPUT VOLTAGE: DC 220V BATTERY: 11.1V 2500MAH OR

7.4V 2500MAH 18650 EXTERNAL BODY MATERIAL: PLASTIC PRODUCT SIZE: 100*66*30MM

MODEL: LEM50T

FEATURES

- LED INDICATOR & TEST BUTTON EXTERNAL WITH CABLE
- 11.1V LI-ION BATTERY (OTHER CUSTOMIZED)
 BODY MATERIAL PLASTIC
- MORE THAN 1 HOURS DURATION
- STANDARD: CE. ROHS
- 3 YEARS WARRANTY

APPLICATIONS

50W MAX LED

(LED TUBE, LED PANEL, LED DOWN LIGHT, LED TRI-PROOF LIGHT ETC...)

MODEL: LEM160T

FEATURES

- 11.1V LI-ION BATTERY (OTHER CUSTOMIZED)
- BODY MATERIAL PLASTIC & METAL • MORE THAN 1 HOURS DURATION
- STANDARD: CE, ROHS
- 3 YEARS WARRANTY

APPLICATIONS

160W MAX LED WITH 220V INPUT VOLTAGE

(LED PANEL, LED DOWN LIGHT, HIGH BAY ETC ...)

SPECIFICATIONS

EMERGENCY POWER: 160W MAX INPUT VOLTAGE: AC85-265V 50/60HZ OUTPUT VOLTAGE: DC 220V BATTERY: 11.1V 12000MAH 18650 EXTERNAL BODY MATERIAL: PLASTIC & METAL PRODUCT SIZE: 270*200*68MM





MODEL: LEM300T

FEATURES

- 22.2V LI-ION BATTERY (OTHER CUSTOMIZED)
- BODY MATERIAL PLASTIC & METAL MORE THAN 1 HOURS DURATION
- STANDARD: CF. ROHS
- 3 YEARS WARRANTY


APPLICATIONS

300W MAX LED WITH 220V INPUT VOLTAGE

(LED PANEL, LED DOWN LIGHT, HIGH BAY ETC...)

SPECIFICATIONS

EMERGENCY POWER: 300W MAX INPUT VOLTAGE: AC85-265V 50/60HZ OUTPUT VOLTAGE: DC 220V BATTERY: 22.2V 12000MAH 18650 EXTERNAL BODY MATERIAL: PLASTIC & METAL PRODUCT SIZE: 365*195*86MM





全功率应急电源 Full Emergency power battery pack

MODEL: LEM1120A

FEATURES

- LED INDICATOR & TEST BUTTON EXTERNAL
 WITH CARLE
- 11.1V LI-ION BATTERY (OTHER CUSTOMIZED)
- BODY MATERIAL METAL
- MORE THAN 1 HOURS DURATION
- STANDARD: CF. ROHS
- 3 YEARS WARRANTY

APPLICATIONS

40W MAX LED WITH 220V INPUT VOLTAGE

(LED TUBE,LED PANEL,LED DOWN LIGHT,LED TRI-PROOF LIGHT ETC...)



MODEL: LEM100T-2

FEATURES

- 19.2V LIFEPO4 BATTERY (OTHER CUSTOMIZED)
- BODY MATERIAL ALUMINUM
- SIMULATED POWER FAILURE TEST SWITCH
- MORE THAN 1 HOURS DURATION • STANDARD: CE, ROHS
- 3 YEARS WARRANTY

APPLICATIONS

100W MAX LED WITH 110-240V INPUT VOLTAGE

(LED PANEL, LED DOWN LIGHT, HIGH BAY ETC...)

SPECIFICATIONS

SPECIFICATIONS

EMERGENCY POWER: 40W MAX INPUT VOLTAGE: AC85-265V 50/60HZ


BATTERY: 11.1V 2500MAH 18650 BUILT IN

OUTPUT VOLTAGE: DC 220V

PRODUCT SIZE: 242*40*27MM

BODY MATERIAL: METAL

INPUT VOLTAGE: AC110-240V 50/60HZ
INPUT CURRENT: 13-100MA
POWER FACTOR: 0.5
OUTPUT VOLTAGE: DC200-240V
CHARGE TIME: 24HOURS
BATTERY CHARGING CURRENT: 0-500MA
EMERGENCY POWER: 100W MAX
DURATION: 100W≥60MINUTES
BATTERY: 19.2V 6000MAH LIFEPO4
POWER INDICATOR LIGHT: RED
IP RATE: IP30
PRODUCT SIZE: 245*62*29MM



MODEL: LEM200T-2

FEATURES

- 19.2V LIFEPO4 BATTERY (OTHER CUSTOMIZED)
- BODY MATERIAL ALUMINUM
- SIMULATED POWER FAILURE TEST SWITCH
- MORE THAN 1 HOURS DURATION • STANDARD: CE, ROHS
- 3 YEARS WARRANTY


APPLICATIONS

200W MAX LED WITH 110 240V II

200W MAX LED WITH 110-240V INPUT VOLTAGE
(LED PANEL, LED DOWN LIGHT, HIGH BAY ETC...)

SPECIFICATIONS

INPUT VOLTAGE: AC110-240V 50/60HZ
INPUT CURRENT: 13-100MA
POWER FACTOR: 0.5
OUTPUT VOLTAGE: DC200-240V
CHARGE TIME: 24HOURS
BATTERY CHARGING CURRENT: 0-500MA
EMERGENCY POWER: 200W MAX
DURATION: 200W>60MINUTES
BATTERY: 19.2V 12000MAH LIFEPO4
POWER INDICATOR LIGHT: RED
IP RATE: IP30
PRODUCT SIZE: 245*62*29MM



降功率应急电源 Non Full emergency driver

MODEL: LEM-J3W-3T

FEATURES

- LED INDICATOR & TEST BUTTON ON PCB (EXTERNAL LED INDICATOR & TEST BUTTON CUSTOMIZED)
- 3.7V LI-ION BATTERY (OTHER CUSTOMIZED)
- BODY MATERIAL PLASTIC
- 3 HOURS RATED DURATION
- STANDARD: CE, ROHS
- 3 YEARS WARRANTY


APPLICATIONS

3-50W LED WITH EXTERNAL DRIVER

(LED PANEL, LED DOWN LIGHT ETC...)

SPECIFICATIONS

EMERGENCY POWER: 3W
INPUT VOLTAGE: AC85–265V 50/60HZ
OUTPUT VOLTAGE: DC10–175V
BATTERY: 3.7V 1200MAH 18650 BUILT IN
BODY MATERIAL: PLASTIC
PRODUCT SIZE: 110*42*24MM



EMERGENCY BATTERY PACKS

MODEL: LEM-J3WT-5

FEATURES

- LED INDICATOR & TEST BUTTON ON PCB (EXTERNAL LED INDICATOR & TEST BUTTON CUSTOMIZED)
- 3.7V LI-ION BATTERY (OTHER CUSTOMIZED)
- BODY MATERIAL ALUMINUM3 HOURS RATED DURATION
- STANDARD: CE, ROHS
- 3 YEARS WARRANTY

APPLICATIONS

3-50W LED WITH EXTERNAL DRIVER

(LED PANEL, LED DOWN LIGHT ETC ...)

SPECIFICATIONS

SPECIFICATIONS


BODY MATERIAL: PLASTIC

PRODUCT SIZE: 101*66*30MM

EMERGENCY POWER: 3W-5W-8W CONSTANT POWER INPUT VOLTAGE: AC85-265V 50/60HZ OUTPUT VOLTAGE: DC10-175V

BATTERY: 7.4V 2500MAH 18650 BUILT IN

EMERGENCY POWER: 3W
INPUT VOLTAGE: AC85-265V 50/60HZ
OUTPUT VOLTAGE: DC10-180V
BATTERY: 3.7V 2500MAH 18650 BUILT IN
BODY MATERIAL: ALUMINUM
PRODUCT SIZE: 145*40*23MM



MODEL: LEM-J10WT

FEATURES

- LED INDICATOR & TEST BUTTON EXTERNAL WITH CABLE
- 7.4V LI-ION BATTERY (OTHER CUSTOMIZED)
- BODY MATERIAL PLASTIC
- 3 HOURS RATED DURATION
 STANDARD, OF BOURS
- STANDARD: CE, ROHS • 3 YEARS WARRANTY
- A DDI IO ATIONIO

APPLICATIONS

3-200W LED WITH EXTERNAL DRIVER OR 3-36W LED WITH INTERNAL DRIVER

(LED PANEL, LED DOWN LIGHT, LED TRI-PROOF LAMP, LED TUBE, HIGH BAY, ETC...)



MODEL: LEM5P

FEATURES

- LED INDICATOR & TEST BUTTON EXTERNAL WITH CABLE
- 7.4V LI-ION BATTERY (OTHER CUSTOMIZED)
- BODY MATERIAL PLASTIC
- 3 HOURS RATED DURATION
- STANDARD: CE, ROHS
- 3 YEARS WARRANTY

APPLICATIONS

5-200W LED WITH EXTERNAL DRIVER

(LED PANEL, LED DOWN LIGHT, LED TRI-PROOF LAMP, ETC...)

SPECIFICATIONS

EMERGENCY POWER: 5W CONSTANT POWER INPUT VOLTAGE: AC85-265V 50/60HZ DUAL INPUT WITH LC

OUTPUT VOLTAGE: DC10-175V BATTERY: 7.4V 2500MAH 18650 EXTERNAL BODY MATERIAL: PLASTIC PRODUCT SIZE: 148*40*28MM



MODEL: LEM5W

FEATURES

- LED INDICATOR & TEST BUTTON EXTERNAL WITH CABLE
 7.4V LI-ION BATTERY (OTHER CUSTOMIZED)
- BODY MATERIAL PLASTIC
- 3 HOURS RATED DURATION
- STANDARD: CE, ROHS
- 3 YEARS WARRANTY

SPECIFICATIONS

EMERGENCY POWER: 5W CONSTANT POWER INPUT VOLTAGE: AC85-265V 50/60HZ OUTPUT VOLTAGE: DC10-175V BATTERY: 7.4V 2500MAH 18650 BUILT IN BODY MATERIAL: PLASTIC PRODUCT SIZE: 180*41*28MM





MODEL: LEM10W

APPLICATIONS

FEATURES

• LED INDICATOR & TEST BUTTON EXTERNAL WITH CABLE

(LED PANEL, LED DOWN LIGHT, LED TRI-PROOF LAMP, HIGH BAY, ETC...)

• 7.4V LI-ION BATTERY (OTHER CUSTOMIZED)

5-200W LED WITH EXTERNAL DRIVER

- BODY MATERIAL PLASTIC
- 3 HOURS RATED DURATION
- STANDARD: CE, ROHS 3 YEARS WARRANTY

SPECIFICATIONS

EMERGENCY POWER: 3W-5W-8W

CONSTANT POWER INPUT VOLTAGE: AC85–265V 50/60HZ OUTPUT VOLTAGE: DC10–175V BATTERY: 7.4V 2500MAH 18650 BUILT IN BODY MATERIAL: PLASTIC PRODUCT SIZE: 215*41*28MM



APPLICATIONS

3-200W LED WITH EXTERNAL DRIVER OR 3-36W LED WITH INTERNAL DRIVER

(LED PANEL, LED DOWN LIGHT, LED TRI-PROOF LAMP, LED TUBE, HIGH BAY, ETC...)

MODEL: LEM15W

FEATURES

- LED INDICATOR & TEST BUTTON EXTERNAL WITH CABLE
- 11.1V LI-ION BATTERY (OTHER CUSTOMIZED) • BODY MATERIAL PLASTIC
- 3 HOURS RATED DURATION
- STANDARD: CE, ROHS
- 3 YEARS WARRANTY

SPECIFICATIONS

EMERGENCY POWER: 4W-8W-15W

CONSTANT POWER INPUT VOLTAGE: AC85-265V 50/60HZ OUTPUT VOLTAGE: DC10-175V BATTERY: 11.1V 2500MAH 18650 BUILT IN BODY MATERIAL: PLASTIC PRODUCT SIZE: 215*41*28MM



APPLICATIONS

5-200W LED WITH EXTERNAL DRIVER

(LED PANEL, LED DOWN LIGHT, LED TRI-PROOF LAMP, HIGH BAY, ETC...)

FEATURES

MODEL: LEM20T

- LED INDICATOR & TEST BUTTON ON PCB (EXTERNAL LED INDICATOR & TEST BUTTON CUSTOMIZED) INPUT VOLTAGE: AC85-265V 50/60HZ
- 3.7V LI-ION BATTERY (OTHER CUSTOMIZED) BODY MATERIAL PLASTIC
- 3 HOURS RATED DURATION
- · STANDARD: CE. ROHS
- 3 YEARS WARRANTY

APPLICATIONS

MAX 18W GU10

(LED TUBE.GU10T ETC...)

SPECIFICATIONS

SPECIFICATIONS

EMERGENCY POWER: 20W MAX INPUT VOLTAGE: AC110-240V 50/60HZ


BATTERY: 11.1V2500MAH LI-ION 18650 BUILT IN

OUTPUT VOLTAGE: DC 30-175V

BODY MATERIAL: ALUMINUM

PRODUCT SIZE:275*75*42MM

EMERGENCY POWER: 3W OUTPUT VOLTAGE: DC10-180V BATTERY: 3.7V 1200MAH 18650 BUILT IN BODY MATERIAL: PLASTIC PRODUCT SIZE: 190*28*22MM



MODEL: LEM20W

FEATURES

- WATERPROOF I ED INDICATOR WATERFROOF LED INDICATOR
 TEST BUTTON EXTERNAL WITH CABLE
 11.1V LI-ION BATTERY (OTHER CUSTOMIZED)
- BODY MATERIAL ALUMINUM
- MORE THAN 2 HOURS DURATION • STANDARD: CE, ROHS
- 3 YEARS WARRANTY

APPLICATIONS

10-200W LED WITH EXTERNAL DRIVER

(LED PANEL, LED DOWN LIGHT, LED TUBELED TRI-PROOF LIGHT, ETC...)

MODEL: LEM24P

FEATURES

- EMERGENCY MODULE WITH OUT DRIVER
- 3.7V LI-ION BATTERY (OTHER CUSTOMIZED)
- BODY MATERIAL PLASTIC WITH CABLE • MORE THAN 90 MINUTES DURATION
- STANDARD: CE, ROHS
- 1 YEARS WARRANTY

APPLICATIONS

3-24W LED CEILING LIGHT DRIVER

(LED PANEL, LED DOWN LIGHT ETC ...)

SPECIFICATIONS

SPECIFICATIONS

EMERGENCY POWER: 3W

EMERGENCY LUMEN: 30%

BODY MATERIAL: PLASTIC

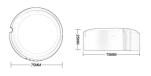
PRODUCT SIZE: 130*45*25MM

INPUT VOLTAGE: AC85-265V 50/60HZ

BATTERY: 3.7V 2400MAH 18650 BUILT IN

EMERGENCY POWER: 3W INPUT VOLTAGE: AC85-265V 50/60HZ OUTPUT VOLTAGE: DC10-175V BATTERY: 3.7V 1200MAH 18650 BUILT IN BODY MATERIAL: PLASTIC WITH CABLE PRODUCT SIZE: Φ75*25MM





MODEL: LEM032C002P

FEATURES

- 3.7V LI-ION BATTERY (OTHER CUSTOMIZED)
- BODY MATERIAL PLASTIC • 90-120 MINUTES DURATION
- STANDARD: CE, ROHS
- 3 YEARS WARRANTY

APPLICATIONS

5-200W LED WITH EXTERNAL DRIVER

(LED PANEL, LED DOWN LIGHT, LED TRI-PROOF LAMP, HIGH BAY, ETC...)

MODEL: LEM042C015P

FEATURES

- LED INDICATOR & TEST BUTTON EXTERNAL WITH CABLE
- 7.4V LI-ION BATTERY (OTHER CUSTOMIZED)
- BODY MATERIAL PLASTIC
- MORE THAN 1 HOURS DURATION
- STANDARD: CE, ROHS
- 3 YEARS WARRANTY

SPECIFICATIONS

SPECIFICATIONS

BODY MATERIAL: PLASTIC

SPECIFICATIONS

EMERGENCY POWER: 3W

BODY MATERIAL: PLASTIC

SPECIFICATIONS

BODY MATERIAL: METAL

PRODUCT SIZE: 207*33*26MM

OUTPUT VOLTAGE: DC10-180V

PRODUCT SIZE: 150*30*25MM

INPUT VOLTAGE: AC85-265V 50/60HZ

BATTERY: 3.7V 1200MAH 18650 BUILT IN

EMERGENCY POWER: 15W CONSTANT POWER

BATTERY: 6.4V 2500MAH/9.6V 2500MAH LIFEPO4.

7.4V 2500MAH/11.1V 2500MAH 18650 EXTERNAL

INPUT VOLTAGE: AC85-265V 50/60HZ OUTPUT VOLTAGE: DC10-180V

PRODUCT SIZE: 155*40*30MM

LED DRIVER OUTPUT CURRENT: 2A MAX INPUT VOLTAGE: AC110-250V 50/60HZ OUTPUT VOLTAGE: DC 10-300V BATTERY: 7.4V LI-ION 18650 EXTERNAL BODY MATERIAL: PLASTIC PRODUCT SIZE: 200*19*22MM

EMERGENCY POWER: 20-600MA CONSTANT

BATTERY PACK EXTERNAL

INPUT VOLTAGE: AC85-265V 50/60HZ

OUTPUT VOLTAGE: DC3-100V BATTERY: NI-CAD,NI-MH,LI-ION 18650

OUTPUT CURRENT



APPLICATIONS

100W MAX LED WITH EXTERNAL DRIVER

(LED PANEL, LED DOWN LIGHT, LED TRI-PROOF LIGHT HIGH BAY, ETC...)

MODEL: LEM72P

FEATURES

- LED INDICATOR & TEST BUTTON EXTERNAL WITH CABLE
- NI-CAD,NI-MH, LI-ION BATTERY (OTHER CUSTOMIZED)
- BODY MATERIAL PLASTIC
- 3 HOURS RATED DURATION
- STANDARD: CF. ROHS
- 3 YEARS WARRANTY

APPLICATIONS

3-150W LED WITH EXTERNAL DRIVER

(LED PANEL, LED DOWN LIGHT, LED TRI-PROOF LAMP, HIGH BAY, ETC...)



MODEL: LEM102C020T

FEATURES

- LED INDICATOR & TEST BUTTON ON PCB (EXTERNAL LED INDICATOR & TEST BUTTON CUSTOMIZED)
- 3.7V LI-ION BATTERY (OTHER CUSTOMIZED) • BODY MATERIAL PLASTIC
- 3 HOURS RATED DURATION
- 3 YEARS WARRANTY

APPLICATIONS

MAX 20W LED TUBE

(LED PANEL, LED DOWN LIGHT, LED TRI-PROOF LIGHT HIGH BAY, ETC...)

MODEL: LEM1115A

FEATURES

- LED INDICATOR & TEST BUTTON EXTERNA WITH CABLE
- 6.4V/9.6V LIFEPO4,7.4V/11.1V LI-ION BATTERY (OTHER CUSTOMIZED)
- BODY MATERIAL METAL
- 3 HOURS RATED DURATION • STANDARD: CE, ROHS
- 3 YEARS WARRANTY

APPLICATIONS

15-200W LED WITH EXTERNAL DRIVER

(LED PANEL, LED DOWN LIGHT, LED TRI-PROOF LAMP, HIGH BAY, ETC...)





MODEL: LEM3648A

FEATURES

- LED INDICATOR & TEST BUTTON ON PCB (EXTERNAL LED INDICATOR & TEST BUTTON CUSTOMIZED)
- 7.4V LI-ION BATTERY (OTHER CUSTOMIZED)
- BODY MATERIAL ALUMINUM
- 3 HOURS RATED DURATION
- · STANDARD: CF. ROHS
- 3 YEARS WARRANTY

APPLICATIONS

5-200W LED WITH EXTERNAL DRIVER

(LED PANEL, LED DOWN LIGHT, LED TRI-PROOF LAMP, ETC...)

SPECIFICATIONS

EMERGENCY POWER: 5W INPUT VOLTAGE: AC85-265V 50/60HZ OUTPUT VOLTAGE: DC10-180V BATTERY: 7.4V 2500MAH 18650 BUILT IN BODY MATERIAL: ALUMINUM PRODUCT SIZE: 212*40*23MM



MODEL: LEM3-50W

FEATURES

- LED INDICATOR & TEST BUTTON ON PCB (EXTERNAL LED INDICATOR & TEST BUTTON CUSTOMIZED)
- 3.7V LI-ION BATTERY (OTHER CUSTOMIZED)
- BODY MATERIAL ALUMINUM
 MORE THAN 2 HOURS DURATION
- · STANDARD: CF BOHS
- 3 YEARS WARRANTY

APPLICATIONS

3-50W LED WITH EXTERNAL DRIVER

(LED PANEL, LED DOWN LIGHT ETC ...)

SPECIFICATIONS

EMERGENCY POWER: 3W INPUT VOLTAGE: AC85-265V 50/60HZ OUTPUT VOLTAGE: DC10-175V BATTERY: 3.7V 2400MAH 18650 BUILT IN BODY MATERIAL: ALUMINUM PRODUCT SIZE: 121*56*20MM



MODEL: LEM803P

FEATURES

- LED INDICATOR & TEST BUTTON EXTERNAL
- LI-ION BATTERY (OTHER CUSTOMIZED)
- BODY MATERIAL PLASTIC
 3 HOURS RATED DURATION
- STANDARD: CE, ROHS
- 3 YEARS WARRANTY


APPLICATIONS

20-250W LED WITH EXTERNAL DRIVER

(LED PANEL, LED DOWN LIGHT, HIGH BAY, ETC...)

SPECIFICATIONS

EMERGENCY POWER: 20WOR 30W INPUT VOLTAGE: AC85-265V 50/60HZ OUTPUT VOLTAGE: DC20-56V BATTERY: 11.1V 6600MAH 18650 EXTERNAL BODY MATERIAL: PLASTIC PRODUCT SIZE: 169*41*29MM



MODEL: LEM-4505WT

FEATURES

- LED INDICATOR & TEST BUTTON EXTERNAL WITH CARLE
- 3.7V LI-ION BATTERY (OTHER CUSTOMIZED) • BODY MATERIAL PLASTIC
- MORE THAN 3 HOURS DURATION
- STANDARD: CE, ROHS • 3 YEARS WARRANTY

APPLICATIONS

20W MAX LED STRIP (LED STRIP ETC...)

SPECIFICATIONS

EMERGENCY POWER: 5W INPUT VOLTAGE: AC100-240V 50/60HZ NORMAL OUTPUT 1: DC12V 20W NORMAL OUTPUT 2: DC12V 20W EMERGENCY OUTPUT: DC12V BATTERY: 3.7V 5000MAH 18650 EXTERNAL BODY MATERIAL: PLASTIC PRODUCT SIZE: 122*78*32MM

